

Enlighten Project

Durham University Enlighten Research Team explores the impact of the physical environment on health and well-being with a particular focus on the harsh nature of the critical care environment.

Dr Paul L Chazot, Biosciences Durham University


Dr Laura Johnston, artist/designer, Artist in Residence and Post Doctoral Research Fellow

S Tees Hospitals NHS Foundation Trust, Dr Gordon Dougal & Quietmind Foundation (US)





















The Enlighten project brings together art and science to investigate whether we can improve well-being and recovery by making changes to healthcare environments







...with a particular focus on critical care

EXPERIENCING THE CRITICAL CARE ENVIRONMENT...

What does an intensive care unit look like?





Jeannette: admitted to ICU November 2017 "...I thought I was in a space ship"

Enlighten Project Test case:

ICU - JAMES COOK UNIVERSITY HOSPITAL, MIDDLESBROUGH

- LIMITED NATURAL LIGHT
- WINDOWS LOCATED BEHIND BEDS
- PATIENTS HAVE LIMITED/NO VIEW OUTSIDE BEDS FACE INTO THE UNIT



DELIRIUM

a major problem in critical care

Between 45% and 67% of critical care patients experience delirium

Causes of this condition are little understood

Sufferers are at increased risk of dying during admission, longer hospital stays and cognitive impairment even after discharge.

It is a challenging condition to recognise and very difficult to treat once it has manifested. Trying simple interventions to improve the patients' environment and help with orientation are worth exploring...

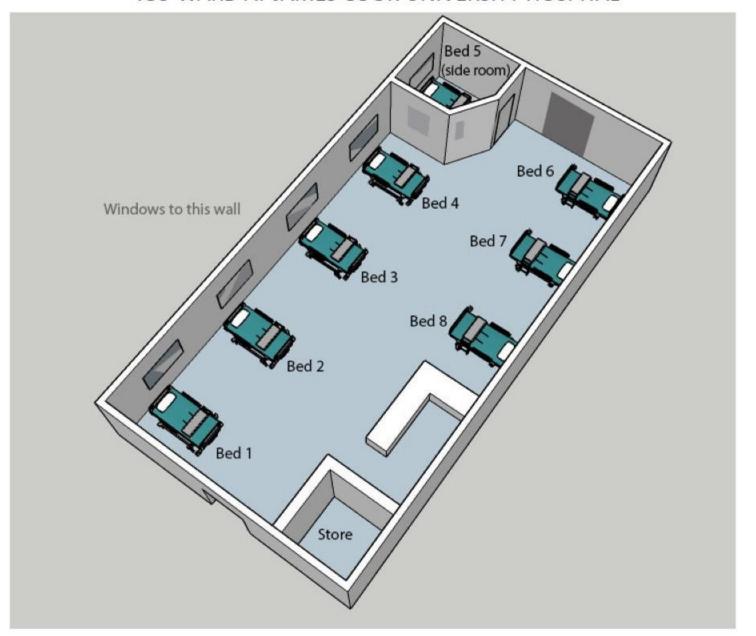
EXPLORING PATIENT EXPERIENCE OF CRITICAL CARE...

Carol's journey in critical care: An Enlighten Project case study




Trends in Anaesthesia and Critical Care - April 2022

ICU WARD AT JAMES COOK UNIVERSITY HOSPITAL



Each bed space is experienced differently – view and light levels important factors














Daylight regulates circadian rhythms









HEALING POWER OF NATURE AND LIGHT... Natural light and a view on to nature has been found to:

- Improve mood
- Reduce the length of stay
- Reduce the need for pain killers

FLORENCE NIGHTINGALE....

"It is the unqualified result of all my experience with the sick, that second only to their need of fresh air is their need of light...and that it is not only light but direct sun-light they want."



ICU LIGHT STUDY – LACK OF DIRECT NATURAL LIGHT, RELIANCE ON ELECTRICAL CEILING LIGHTING

- HETEROGENEITY OF LIGHT PROFILES ACROSS THE UNIT
- ABRUPT CHANGES AS LIGHTS ARE SWITCHED ON AND OFF
- OVERNIGHT: SHARP 'PULSES' OF LIGHT AS LIGHTS SWITCHED ON FOR PROCEDURES




Altering the ambient light to match the changing colour temperature of natural

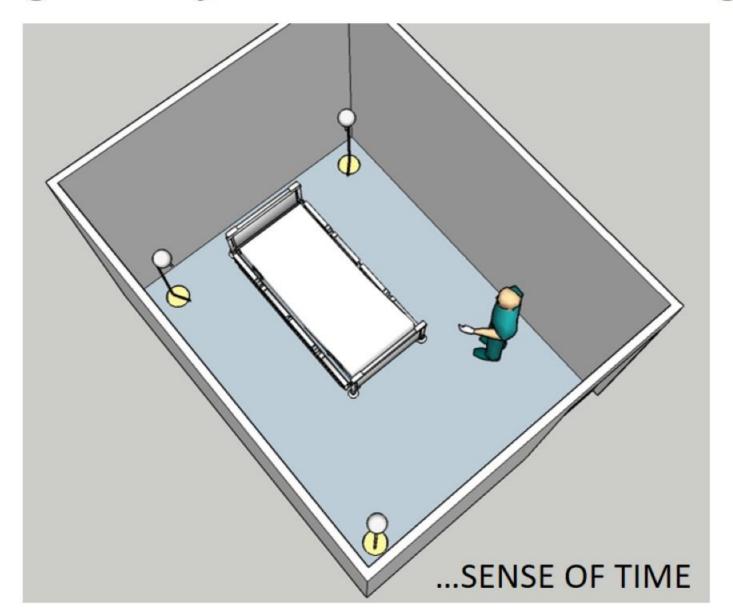
light



Smart home technology: Philips Hue ...simple and affordable



Enlighten Project installation – colour changing light









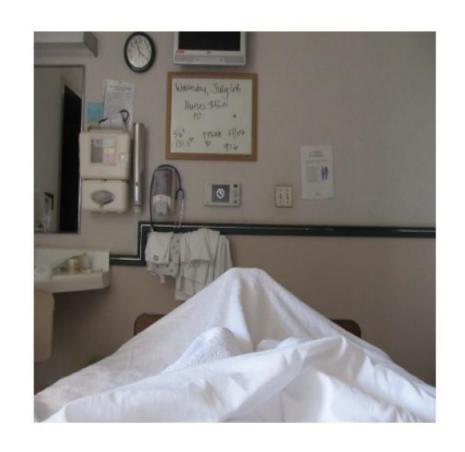
Carols feedback...

'the warm morning light was lovely — there were lots of comments from the nurses, coming in every morning on a day shift saying it was lovely to see the orange light and waking up to it was nice'

In the evening when visiting time was over: 'the warm sunset colours helped to cheer me up'

'I got used to the light changing during the day and I made sure the lamp came with me when I moved to a different bed space!'

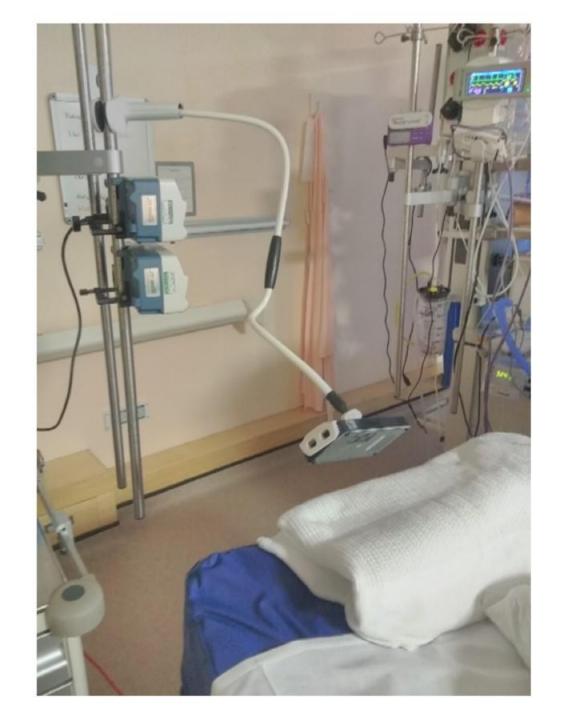
Enlighten Project installation - Creating a 'view'





Projector
Affordable and easy to install






NATURE INDOORS....



Can we bring in the sky?





Could patients select and control their view?

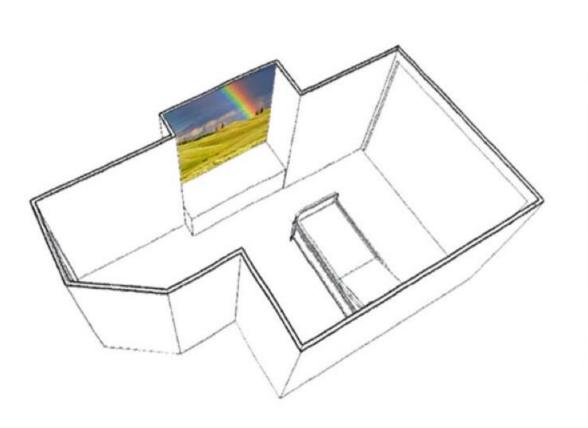


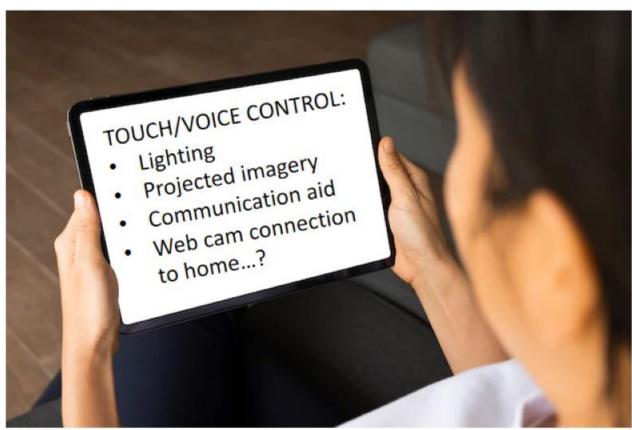


Photographs and videos of natural views are projected on to walls/ceiling



Patient control – potential to create a personalised experience?





Exciting areas for future development...

A GARDEN FOR CRITICAL CARE ...taking ICU patients outside into a natural environment



One of the courtyard gardens off the main corridor is made into a private space for ICU patients with an etched design applied to the glass...





The Plan - a restorative space where planting creates private areas for patients to meet their families and where staff can spend quiet time...

















'I finally know where I am and what time of day it is — I feel alive and am coming back to myself.'

....an ICU patient experiencing a hospital garden for the first time









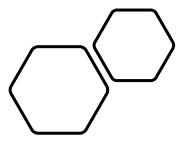


A wedding took place in the garden in August...









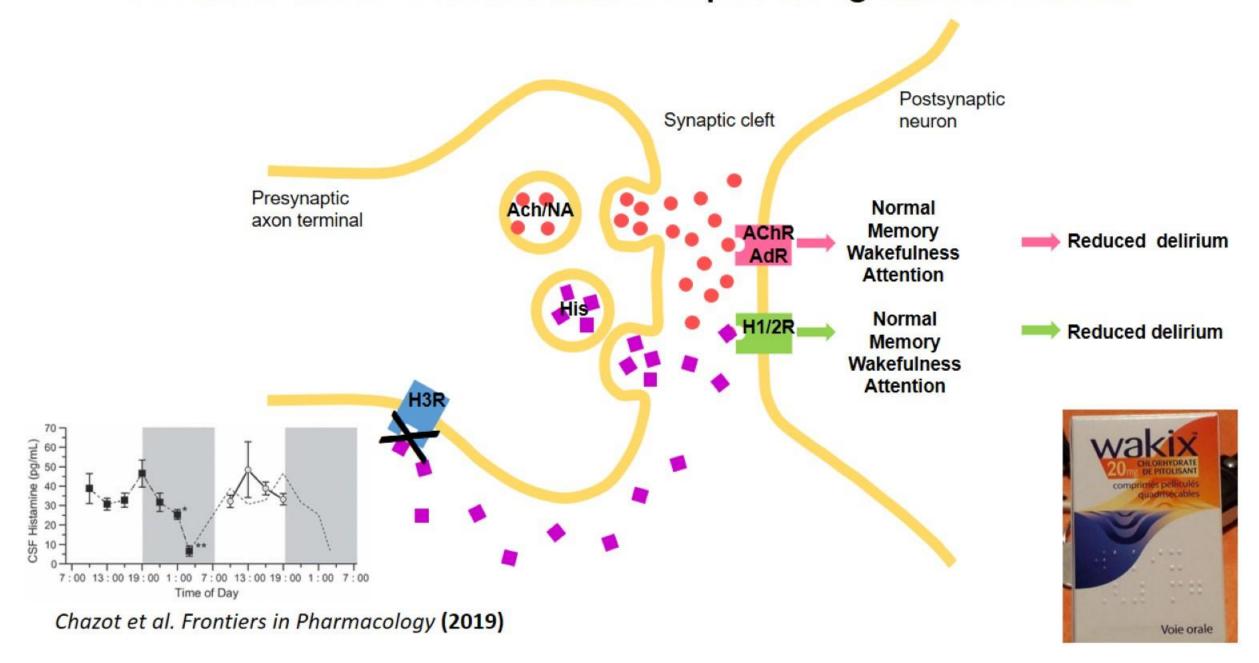
...and an 18th Birthday party last week!!

Evaluating Impact of Enlighten Project interventions...

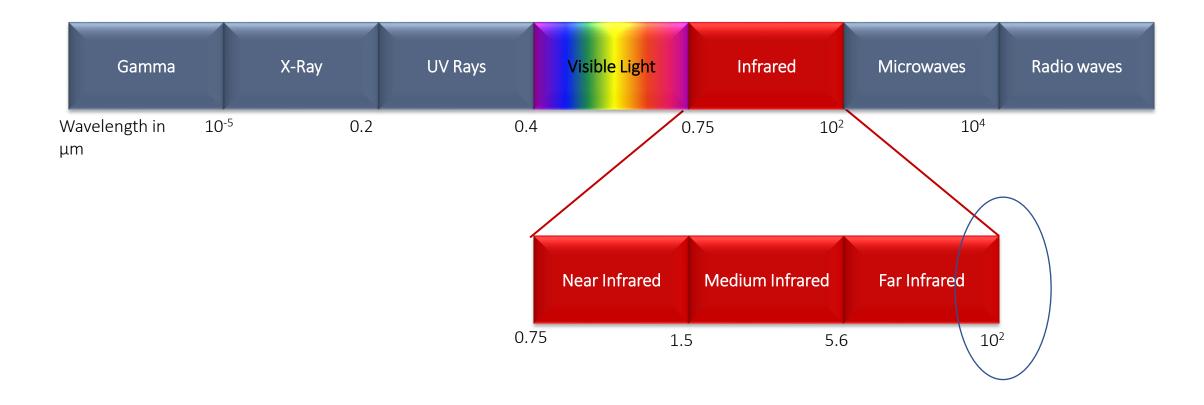
Research Methods

- Qualitative data
 - interviews/questionnaires
- Quantitative data Physiological
 - Changes
- Behavioural Changes


Potential effects of H₃ histamine receptor antagonist on delirium



The light spectrum

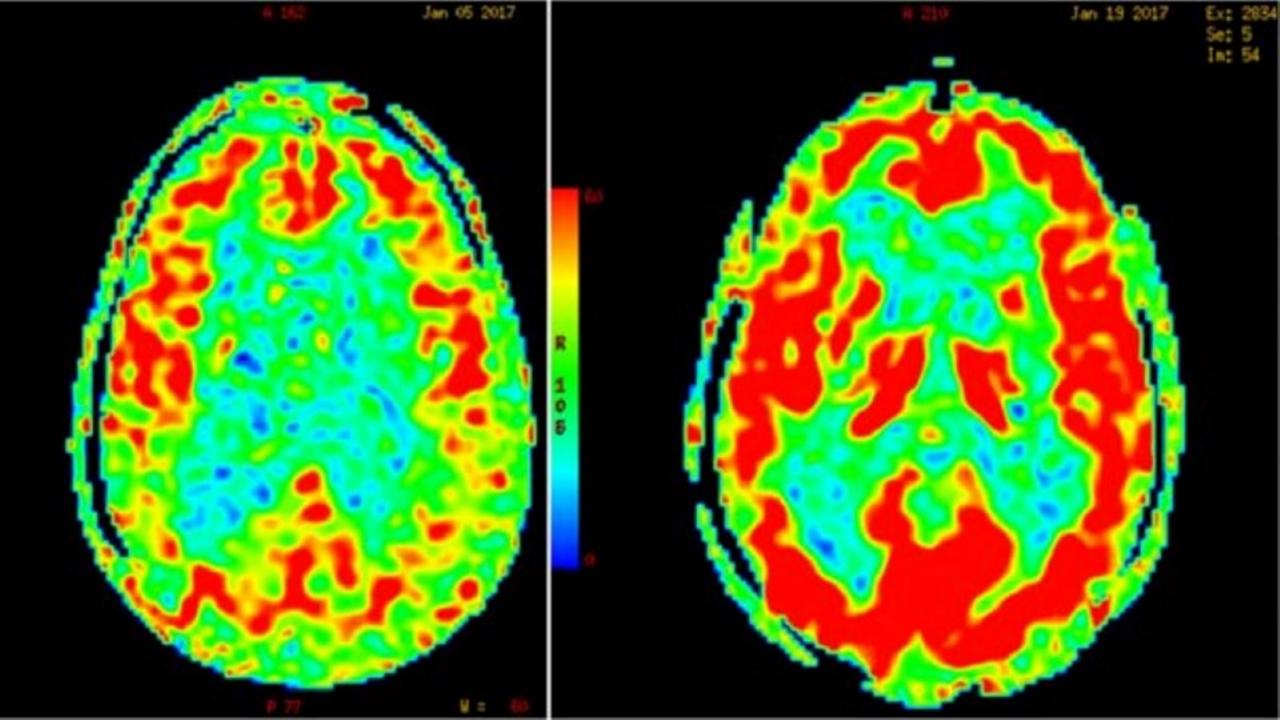


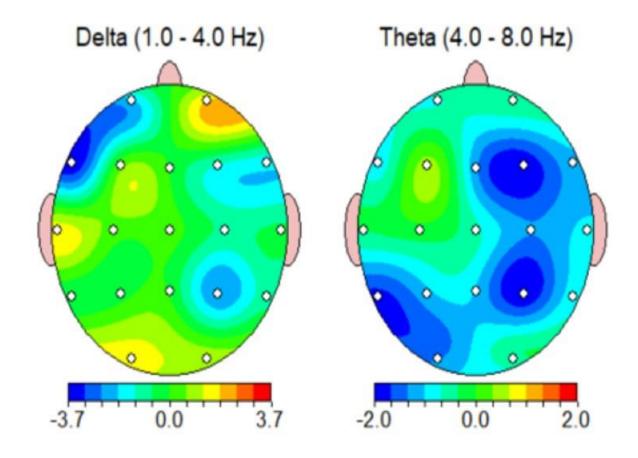
Helmet for self-delivery of therapy Clinical validation





2 x 6 minutes per day for 8 or 12 weeks





qEEG

Active cohort post less pre- treatment aggregate amplitude change.

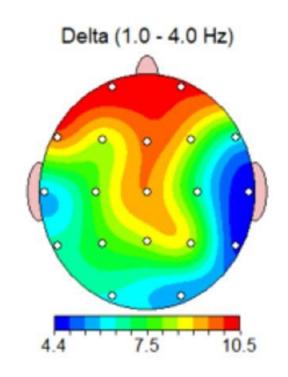
The blue regions indicate reduced slower frequency amplitudes that correlate with improved memory and executive functioning test scores.

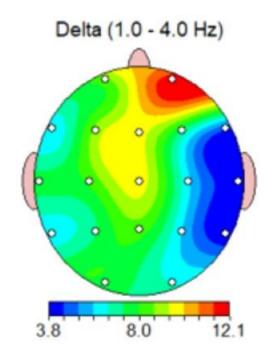
Absolute Power Group Mean (uv sq)

Pre-treatment

Post-treatment

Decreased Delta power supports improved neuromodulatory efficiency, i.e., cognitive performance

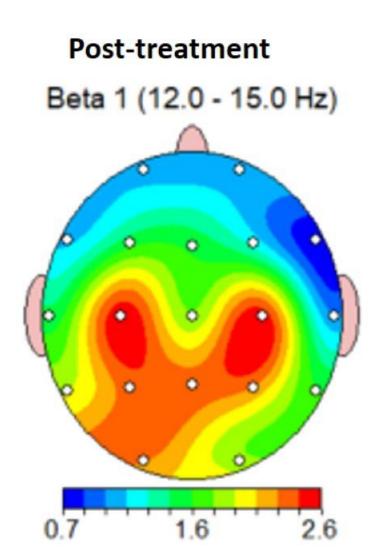




Sensory Motor Rhythm Activity

Beta 1 (12.0 - 15.0 Hz)

Pre-treatment



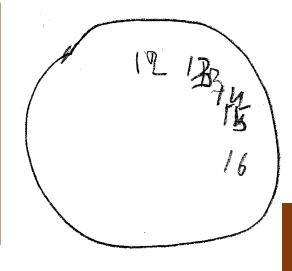
- SMR is associated with relaxed attention and optimized cognitive performance.
- Note the significant reduction in frontal and prefrontal hypoactivity (blue) and the corresponding increased (red) SMR activity bilaterally, through the sensory-motor, parietal and left occipital regions.

August 2021, copyright, Quietmind Fdn. all rights reserved.

Effects on Alzheimer's

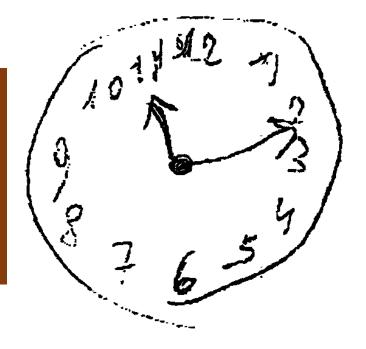
Clock Drawing

Before Treatment





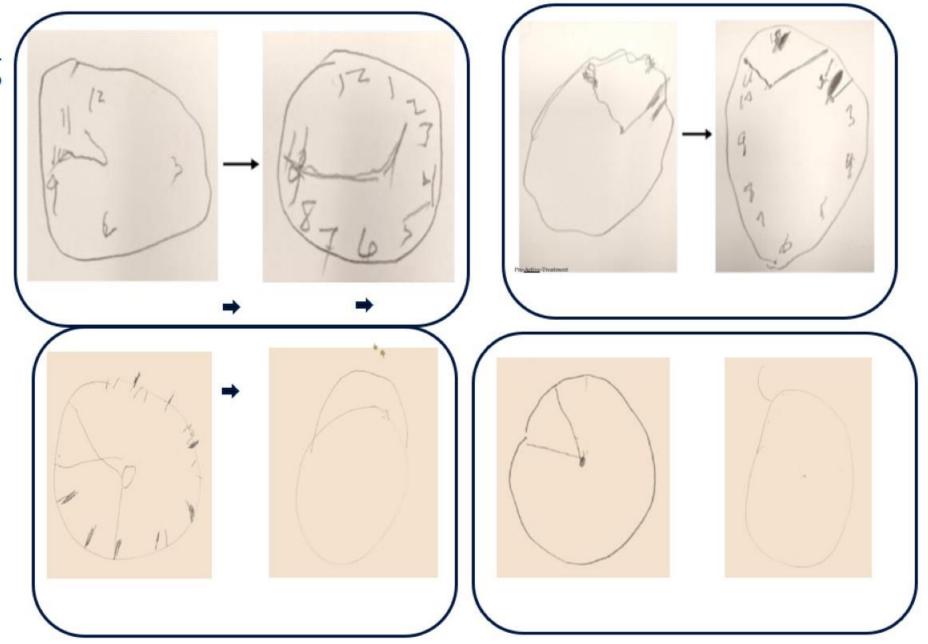
Clock drawing after 5 weeks of daily 6min. treatment





Clock Drawing Test:

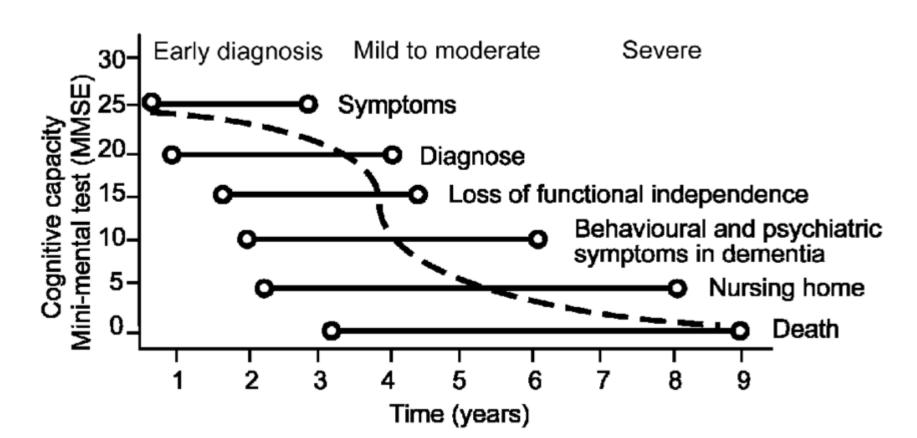
Active



Placebo

MMSE – memory performance

Alzheimer's Disease



Mini Mental Status Exam

Item	Active Arm						
	Before		After				
	Mean	SD	Mean	SD	p-value		
MMSE	22.8	2.6	27.6	2.8	<0.001		

Item	Control Arm						
	Before		After				
	Mean	SD	Mean	SD	p-value		
MMSE	23.2	1.6	24.6	2.5	0.066		

Gender Differences of Dementia in Response to Intensive Self-Administered Transcranial and Intraocular Near-Infrared Stimulation. Cureus 13(7): e16188. doi:10.7759/cureus.16188

